

FortiAP™ UTP Access Point Series



Highlights

Intelligently supports integrated security controllers and cloud management options

Establishes a new benchmark in flexibility, performance, and security

Built-in foundation for zerotrust network access (ZTNA) and secure access service edge (SASE), allowing you the flexibility to easily deploy microbranches with the security you need at the edge of your network

Wi-Fi 6 technology with data rates up to 4.8 Gbps and OFDMA improves client throughput and overall network efficiency

Provides unparalleled cybersecurity protection with Fortinet's Security Fabric integration and FortiGuard services

Unified Threat Protection Capable Access Points*

The FortiAP-U family offers a wide range of models with the additional power of FortiGuard services and the flexibility of dual 5 GHz support for Wi-Fi 6 APs. Perfect for everything from a large campus to hundreds of branch locations, the FortiAP-U family has a variety of form factors and performance levels. FortiAP-U access points are managed centrally by the integrated WLAN controller of any FortiGate® security appliance or through the FortiLAN Cloud provisioning and management portal. Protect your LAN Edge from the campus to the branch with these high capacity capable APs.

^{*} Select models only, see listings

Available in

Product Offerings

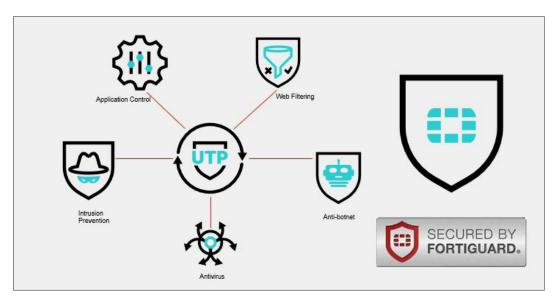


Appliance

802.11ax Wi-Fi 6		
FAP-U431F and FAP-U433F	4×4 Indoor tri-radio dual 5G 11ax APs	
FAP-U432F	4×4 Indoor/Outdoor tri-radio dual 5G 11ax APs	
FAP-U231F	2×2 Indoor tri-radio dual 5G 11ax APs	
FAP-U234F	2×2 Indoor/Outdoor tri-radio dual 5G 11ax APs	
802.11	lac Wave 2 (Wi-Fi 5)	
FAP-U422EV	4×4 Outdoor AP, with dual radios	

Highlights

Fortinet UTP access points are designed to support a variety of deployments from branches, to medium to large offices, schools, universities, hospitals, hotels, and large retail stores. These access points can serve such a wide range of applications because they can be managed by any of Fortinet's control and management. By supporting UTP services at the edge, deployments have the flexibility to enable security services wherever they need them in their network.



FortiGuard Services



Use Cases

FortiAPs allow for a versatile collection of installation topologies with options to fit any enterprise.



Campus

A single building with multiple floors, or a corporate or education campus with a group of large buildings.

- High-capacity designs including Dual 5GHz and tri-band with Wi-Fi 6E allow a maximal number of client devices to attach to the network at the same time without over-air congestion
- Complete NOC functionality with network visibility and AlOps simplify a complex network deployment into a solution manageable by IT teams of any size



Branch Office / SD-Branch

A highly distributed number of small sites, often with no on-site IT.

- Built in NAC functions* allow secure onboarding of devices at remote locations where IT doesn't have reliable visibility
- Management orchestration with zero-touch deployment allows for quick and easy rollouts without the need for skilled installers at each site



Micro Branch

Ultra small sites that still fall under IT's responsibility.

- Can act as a SASE endpoint as a foundation for zero-trust network access (ZTNA)
- Simple management and provisioning through FortiSASE interface



Remote Workers

A remote AP installed at a worker's home or at micro-branch office space.

- Split tunneling allows local traffic to remain local while sending other traffic to the data center for inspection when needed
- Desktop mounting options for wall-plate models allow the use of Ethernet as well as Wi-Fi connectivity while leveraging the same secure tunnel



SMB

Single site or small collection of sites with limited IT resources.

- Built-in NAC functions* bring security to the wireless network with no need to install and manage additional products
- Network and security convergence decreases management overhead while keeping the network secure



^{*}FortiGate-managed installations only.

These enterprise class Wi-Fi6 (802.11ax) indoor APs provide three radios. These top-of-the-line access points provide OFDMA, a 2.5 Gigabit Ethernet port plus an additional 1 Gbps Ethernet port for PoE diversity. The APs can be configured for dual 5 GHz band access while still providing coverage for devices on the 2.4 GHz band, or can be configured to offer dedicated scanning. The integrated BLE radio can be used for beacons and locationing applications.





802.11ax | Tri-Radio 5 GHz + 5 GHz + 2.4 GHz or 5 GHz + 2.4 GHz + scanning | 10 Antennas



4×4 MIMO | Up to 4,804 Mbps + 4,804 Mbps + 300 Mbps

	FortiAP-U431F	FortiAP-U433F
Hardware		
Hardware Type	Indoor AP	Indoor AP
Number of Radios	3 + 1 BLE	3 + 1 BLE
Number of Antennas	10 Internal + 1 BLE Internal	10 External (RP-SMA) + 1 BLE Internal
Antenna Type and Peak Gain	PIFA 4 dBi for 2.4 GHz, 6 dBi for 5 GHz	Dipole 3.5 dBi for 2.4 GHz, 5 dBi for 5 GHz
Frequency Bands (GHz)	2.400–2.4835, 5.150–5.250, 5.250–5.350, 5.470–5.725, 5.725–5.850	2.400-2.4835, 5.150-5.250, 5.250-5.350, 5.470-5.725, 5.725-5.850
Radio 1 Capabilities	5.0 GHz a/n/ac/ax (4×4:4 stream) 20/40/80/160 MHz (64/256/1024 QAM)	5.0 GHz a/n/ac/ax (4×4:4 stream) 20/40/80/160 MHz (64/256/1024 QAM)
Radio 2 Capabilities	2.4 GHz or 5.0 GHz (high band) a/b/g/n/ac/ax (4×4:4 stream) 20/40/80/160 MHz (64/256/1024 QAM)	2.4 GHz or 5.0 GHz (high band) a/b/g/n/ac/ax (4×4:4 stream) 20/40/80/160 MHz (64/256/1024 QAM)
Radio 3 Capabilities	2.4/5.0 GHz dual band b/g/n/ac (2×2:2 stream) 20/40 MHz (64 QAM)	2.4/5.0 GHz dual band b/g/n/ac (2×2:2 stream) 20/40 MHz (64 QAM)
Maximum Data Rate	Radio 1 up to 4,804 Mbps Radio 2 up to 4,804 Mbps Radio 3 up to 300 Mbps	Radio 1 up to 4,804 Mbps Radio 2 up to 4,804 Mbps Radio 3 up to 300 Mbps
Bluetooth Low Energy Radio	Bluetooth scanning and iBeacon advertisement @ 4 dBm max TX power	Bluetooth scanning and iBeacon advertisement @ 4 dBm ma: TX power
Interfaces	1× 10/100/1000/2500 Base-T RJ45, 1× 10/100/1000 Base-T RJ45, 1x Type A USB, 1x RS-232 RJ45 Serial Port	1× 10/100/1000/2500 Base-T RJ45, 1× 10/100/1000 Base-T RJ45, 1x Type A USB, 1x RS-232 RJ45 Serial Port
Power over Ethernet (PoE)	Dual redundant PoE power ports with support for IEEE 802.3at or dual 802.3af power	Dual redundant PoE power ports with support for IEEE 802.3at or dual 802.3af power
Simultaneous SSIDs	Up to 16 (24 if third radio is servicing clients)	Up to 16 (24 if third radio is servicing clients)
EAP Type(s)	EAP-TLS, EAP-TTLS/MSCHAPv2, PEAPv0/EAP-MSCHAPv2, PEAPv1/EAP-GTC, EAP-SIM, EAP-AKA, EAP-FAST	EAP-TLS, EAP-TTLS/MSCHAPv2, PEAPv0/EAP-MSCHAPv2, PEAPv1/EAP-GTC, EAP-SIM, EAP-AKA, EAP-FAST
User/Device Authentication	WPA™, WPA2™, and WPA3™ with 802.1x or Preshared key, WEP, Web Captive Portal, MAC blocklist and allowlist	WPA™, WPA2™, and WPA3™ with 802.1x or Preshared key, WEP, Web Captive Portal, MAC blocklist and allowlist
Maximum Tx Power (Conducted)	Radio 1 5 GHz 24 dBm / 251 mW (4 chains combined)* Radio 2 2.4 GHz 26 dBm / 398 mW (4 chains combined)* 5 GHz 24 dBm / 251 mW (4 chains combined)* Radio 3 2.4 GHz 22 dBm / 158 mW (2 chains combined)*	Radio 1 5 GHz 24 dBm / 251 mW (4 chains combined)* Radio 2 2.4 GHz 26 dBm / 398 mW (4 chains combined)* 5 GHz 24 dBm / 251 mW (4 chains combined)* Radio 3 2.4 GHz 22 dBm / 158 mW (2 chains combined)*
Kensington Lock	Yes	Yes
IEEE Standards	802.11a, 802.11b, 802.11d, 802.11e, 802.11g, 802.11h, 802.11i, 802.11j, 802.11k, 802.11n, 802.11r, 802.11v, 802.11w, 802.11ac, 802.1Q, 802.1X, 802.3ad, 802.3af, 802.3at, 802.3az, 802.11ax, 802.3bz, Wi-Fi 6	802.11a, 802.11b, 802.11d, 802.11e, 802.11g, 802.11h, 802.11i, 802.11j, 802.11k, 802.11n, 802.11r, 802.11v, 802.11w, 802.11ac, 802.1Q, 802.1X, 802.3ad, 802.3af, 802.3at, 802.3az, 802.3bz Wi-Fi 6
SSID Types Supported	Local-Bridge, Mesh, & Tunnel	Local-Bridge, Mesh, & Tunnel
Per Radio Client Capacity	Up to 512 per Radio1 and Radio2	Up to 512 per Radio1 and Radio2
Cellular Co-existence**	Yes	Yes
Reset Button	Yes	Yes
Threat Protection Capable	Yes	Yes
LED Off Mode	Yes	Yes

^{**} Frequency selection and power may be restricted to abide by regional regulatory compliance laws.

^{**} Additional filtration added to reduce interference in 2.4GHz band from nearby cellular equipment.



	FortiAP-U431F	FortiAP-U433F
Advanced 802.11 Features		
Transmit Beam Forming (TxBF)	Yes	Yes
Low-Density Parity Check (LDPC) Encoding	Yes	Yes
Maximum Likelihood Demodulation (MLD)	Yes	Yes
Maximum Ratio Combining (MRC)	Yes	Yes
A-MPDU and A-MSDU Packet Aggregation	Yes	Yes
OFDMA	Yes (UL and DL)	Yes (UL and DL)
2.4 GHz OFDMA	Yes	Yes
Spatial Reuse (BSS Coloring)	Yes	Yes
HE-MU-MIMO	Yes	Yes
UL-MU-MIMO 802.11ax mode	Yes	Yes
UL-MU-MIMO 802.11ac mode	No	No
DL-MU-MIMO	Yes	Yes
Enhanced Target Wake Time (TWT)	Yes	Yes
ZeroWait DFS /Agile DFS	Yes	Yes
Wireless Monitoring Capabilities		
Rogue Scan Radio Modes	Background, Dedicated	Background, Dedicated
WIPS / WIDS Radio Modes	Background, Dedicated (recommended)	Background, Dedicated (recommended)
Packet Sniffer Mode	Yes	Yes
Spectrum Analyzer	Yes	Yes
Dimensions		
Length x Width x Height	8.46 × 8.46 × 2.26 inches	8.46 × 8.46 × 2.26 inches
	(215 × 215 × 57.5 mm)	(215 × 215 × 57.5 mm)
Weight	2.6 lb (1.2 kg)	2.6 lb (1.2 kg)
Package (shipping) Weight	3.5 lb (1.6 kg)	3.95 lb (1.8 kg)
Mounting Options	Ceiling, T-Rail, and Wall	Ceiling, T-Rail, and Wall
Included Accessories	Mount kits for Ceiling, T-Rail, and Wall	Mount kits for Ceiling, T-Rail, and Wall, 10x dipole antennas
Environment		
Power Supply	GPI-130, or 2x GPI-115 GPI-130, or 2x GPI-115, or AC adapter SP-FAP43F-PA-X-5	GPI-130, or 2x GPI-115 GPI-130, or 2x GPI-115, or AC adapter SP-FAP43F-PA-X-5
Power Consumption (Maximum)	24.5 W	24.5 W
Humidity	10–90% Non-Condensed 5–90% Condensed	10–90% Non-Condensed 5–90% Condensed
Operating / Storage Temperature	32-122°F (0-50°C) / -31-158°F (-35-70°C)	32-122°F (0-50°C) / -31-158°F (-35-70°C)
Directives	Low Voltage Directive • RoHS	Low Voltage Directive • RoHS
UL2043 Plenum Material	Yes	Yes
Mean Time Between Failures	>30 Years	>30 Years
IP Rating	_	
Surge Protection Built In		
Hit-less PoE Failover	Yes (802.3at only)	Yes (802.3at only)
Certifications		
Wi-Fi Alliance Certified	Yes	Yes
DFS	FCC, IC, CE, Japan, Taiwan, Korea, Brazil	FCC, IC, CE, Japan, Taiwan, Korea, Brazil
Warranty		
Limited Lifetime Warranty	Yes	Yes



RF RX/TX Performance Table

		FortiA	P U431F and U433F			
	R	adio 1	Radio 2		Radio 3	
	Max Tx Power per transmit chain (dBm)	Rx Sensitivity per receiver chain (dBm)	Max Tx Power per transmit chain (dBm)	Rx Sensitivity per receiver chain (dBm)	Max Tx Power per transmit chain (dBm)	Rx Sensitivity per receiver chain (dBm)
2.4 GHz, 802.11b						
1 Mbps	20	-98	_	_	19	-96
11 Mbps	20	-89	_	_	19	-87
2.4 GHz, 802.11g						
6 Mbps	20	-94	_	_	19	-92
54 Mbps	20	-75	_	_	19	-73
2.4 GHz, 802.11n HT20						
MCS0	19	-93	_	_	18	-91
MCS7	17	-74	_	_	16	-72
2.4 GHz, 802.11n HT40						
MCS0	19	-92	_	_	18	-90
MCS7	17	-73	_	_	16	-71
2.4 GHz, 802.11ax HE20						
MCS0	18	-90	_	_	17	-88
MCS11	16	-71	_	_	15	-69
2.4 GHz, 802.11ax HE40						
MCS0	17	-88	_	_	16	-86
MCS11	15	-68	_	_	14	-66
5.0 GHz, 802.11a						
6 Mbps	20	-92	20	-92	_	_
54 Mbps	20	-72	20	-72	_	_
5.0 GHz, 802.11n HT20						
MCS0	20	-91	20	-91	_	_
MCS7	18	-72	18	-72	_	_
5.0 GHz, 802.11n HT40						
MCS0	20	-88	20	-88	_	_
MCS7	18	-69	18	-69	_	_



RF RX/TX Performance Table

		FortiA	P U431F and U433F			
	R	adio 1	Radio 2		Radio 3	
	Max Tx Power per transmit chain (dBm)	Rx Sensitivity per receiver chain (dBm)	Max Tx Power per transmit chain (dBm)	Rx Sensitivity per receiver chain (dBm)	Max Tx Power per transmit chain (dBm)	Rx Sensitivity per receiver chain (dBm)
5.0 GHz, 802.11ac VHT20						
MCS0	20	-91	20	-91	_	_
MCS9	18	-67	18	-67	_	_
5.0 GHz, 802.11ac VHT40						
MCS0	20	-88	20	-88	_	_
MCS9	18	-62	18	-62	_	_
5.0 GHz, 802.11ac VHT80						
MCS0	19	-85	19	-85	_	_
MCS9	17	-59	17	-59	_	_
5.0 GHz, 802.11ac VHT160						
MCS0	16	-82	16	-82	_	_
MCS9	15	-56	15	-56	_	_
5.0 GHz, 802.11ax HE20						
MCS0	19	-90	19	-90	_	_
MCS11	17	-66	17	-66	_	_
5.0GHz, 802.11ac HE40						
MCS0	19	-87	19	-87	_	_
MCS11	17	-61	17	-61	_	_
5.0 GHz, 802.11ac HE80						
MCS0	18	-94	18	-94	_	_
MCS11	16	-58	16	-58	_	_
5.0 GHz, 802.11ac HE160						
MCS0	15	-81	15	-81	_	_
MCS11	14	-55	14	-55	_	_

Maximum capability of the hardware provided (excluding antenna gain)

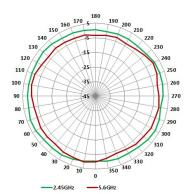


Antenna Radiation Patterns

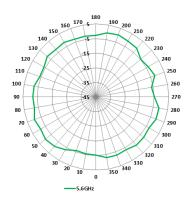
FAP-U431F



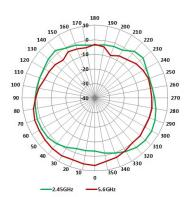
Internal Antenna H-Plane Pattern Radio 1 and 3



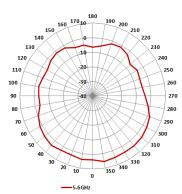
Internal Antenna H-Plane Pattern Radio 2




Internal Antenna E-Plane Pattern Radio 1 and 3



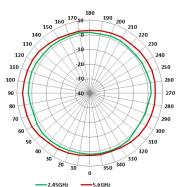
Internal Antenna E-Plane Pattern Radio 2



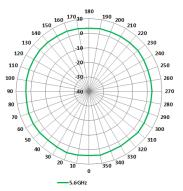
FAP-U433F



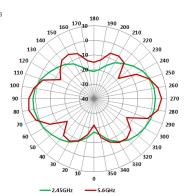
External Antenna H-Plane Pattern Dual Band



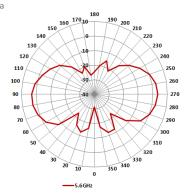
External Antenna H-Plane Pattern



External Antenna E-Plane Pattern Dual Band



External Antenna E-Plane Pattern





This enterprise class 802.11ax ruggedized indoor/outdoor AP provides three radios. As a top-of-the-line Wi-Fi 6 access point it provides OFDMA, a 2.5 Gigabit Ethernet port, plus an additional 1 Gbps Ethernet port with PoE out. The AP can be configured for dual 5 GHz band access while still providing coverage for devices on the 2.4 GHz band, or can be configured to offer dedicated scanning. The integrated BLE radio can be used for beacons and locationing applications.





802.11ax | Tri-Radio 5 GHz + 5 GHz + 2.4 GHz or 5 GHz + 2.4 GHz + scanning | 10 Antennas



4×4 MIMO | Up to 4,804 Mbps + 4,804 Mbps + 300 Mbps

	FortiAP-U432F
Hardware	
Hardware Type	Outdoor AP
Number of Radios	3 + 1 BLE
Number of External Antennas	11
Antenna Type and Peak Gain	Dual band Dipole Omni Directional Peak Gain 5.5dBi for 2.4GHz and 7dBi for 5.0GHz
Frequency Bands (GHz)	2.400-2.4835, 5.150-5.250, 5.250-5.350, 5.470-5.725, 5.725-5.850
Radio 1 Capabilities	2.4 GHz a/b/g/n (4×4 4stream) (64 QAM) or 5.0 GHz (high band) a/b/g/n/ac/ax (4×4 4 stream) 20/40/80/160 MHz (64/256/1024 QAM)
Radio 2 Capabilities	5.0 GHz a/b/g/n/ac/ax (4×4 4 stream) 20/40/80/160 MHz (64/256/1024 QAM)
Radio 3 Capabilities	2.4/5.0 GHz dual band b/g/n/ac (2×2 2 stream) 20/40 MHz (64 QAM)
Maximum Data Rate	Radio 1 up to 4,804 Mbps Radio 2 up to 4,804 Mbps Radio 3 up to 300 Mbps
Bluetooth Low Energy Radio	Bluetooth scanning and iBeacon advertisement @ 10 dBm max TX power
Interfaces	$1 \times 100/1000/2500$ Base-T RJ45(802.3bt PoE) , $1 \times 10/100/1000$ Base-T RJ45 (802.3af PSE OUT), $1 \times RS$ -232 RJ45 Serial Port
Power over Ethernet (PoE)	802.3bt PoE default (ships with Passive PoE injector • Powered by 802.3at PoE - Operate in 4×4 mode with reduced Tx power Radio1/R2 17dBm • This product only supports PSE functionality when it is powered by PoE injector that ships with the product.
Simultaneous SSIDs	Up to 16 (24 if third radio is servicing clients)
EAP Type(s)	EAP-TLS, EAP-TTLS/MSCHAPv2, PEAPv0/EAP-MSCHAPv2, PEAPv1/EAP-GTC, EAP-SIM, EAP-AKA, EAP-FAST
User/Device Authentication	WPA™, WPA2™, and WPA3™ with 802.1x or Preshared key, WEP, Web Captive Portal, MAC blocklist and allowlist
Maximum Tx Power (Conducted)	Radio 1 2.4 GHz 29 dBm / 794 mW (4 chains combined)* 5.0 GHz 28 dBm / 630 mW (4 chains combined)* Radio 2 5.0 GHz 26 dBm / 400 mW (2 chains combined)* Radio 3 2.4 GHz 26 dBm / 400 mW (2 chains combined) 5.0 GHz 24 dBm / 251 mW (2 chains combined)*
Kensington Lock	No
IEEE Standards	802.11a, 802.11b, 802.11d, 802.11e, 802.11g, 802.11h, 802.11i, 802.11i, 802.11k, 802.11n, 802.11r, 802.11r, 802.11ac, 802.1Q, 802.3ad, 802.3ad, 802.3af, 802.3at, 802.3az, 802.11ax, 802.3bz
SSID Types Supported	Local-Bridge, Mesh, and Tunnel
Per Radio Client Capacity	Up to 512 per Radio1 and Radio2
Cellular Co-existence**	Yes
LED Off Mode	No

^{**} Frequency selection and power may be restricted to abide by regional regulatory compliance laws.

^{**} Additional filtration added to reduce interference in 2.4GHz band from nearby cellular equipment.



	FortiAP-U432F
Advanced 802.11 Features	Yes
Transmit Beam Forming (TxBF)	Yes
Low-Density Parity Check (LDPC) Encoding	Yes
Maximum Likelihood Demodulation (MLD)	Yes
Maximum Ratio Combining (MRC)	Yes
A-MPDU and A-MSDU Packet Aggregation	Yes
OFDMA	Yes (UL and DL)
2.4 GHz OFDMA	Yes
Spatial Reuse (BSS Coloring)	Yes
HE-MU-MIMO	Yes
UL-MU-MIMO 802.11ax mode	Yes
UL-MU-MIMO 802.11ac mode	No
DL-MU-MIMO	Yes
Enhanced Target Wake Time (TWT)	Yes
ZeroWait DFS /Agile DFS	Yes
Wireless Monitoring Capabilities	
Rogue Scan Radio Modes	Background, Dedicated
WIPS / WIDS Radio Modes	Background, Dedicated (recommended)
Packet Sniffer Mode	Yes
Spectrum Analyzer	Yes
Dimensions	
Length x Width x Height	$8.23 \times 8.23 \times 2.38$ inches $(209 \times 209 \times 60.5 \text{ mm})$
Weight	4.85 lb (2.2 kg)
Package (shipping) Weight	11.65 lb (5.3 kg)
Mounting Options	Wall and Pole
Included Accessories	1-3. Wall/ Pole/ Sector Ant. bracket 4. POE adapter 5. Power cable - PIN060 6. Grounding cable 7. Mounting Kit (Pole straps; mounting bolts, screws; grounding screws) 8. External Ant.(2.4GHz; 5GHz; 2.4/5GHz)
Environment	
Power Supply	802.3bt (ships with passive PoE injector with build in reset switch)
PSE Functionality	Yes (while powered by PoE injector shipped with product)
Power Consumption (Maximum)	32W max (without PSE) & 45W max (with PSE 12.99W)
Humidity	10-90% Non-Condensing
Operating / Storage Temperature	-40° - 140°F (-40° - 60°C) / -50°-176°F (-58° -80°C)
Directives	Low Voltage Directive • RoHS
UL2043 Plenum Material	No
Mean Time Between Failures	>10 Years
IP Rating	IP67
Surge Protection Built In	Yes
Hit-less PoE Failover	N/A
Certifications	
Wi-Fi Alliance Certified	Yes
DFS	FCC, IC, CE
Warranty	
vvarianty	
Limited Lifetime Warranty	Yes



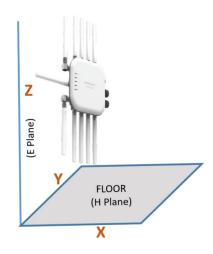
RF RX/TX Performance Table

		FortiAP U432F			
	2.4	GHz	5 GHz		
	Tx Power (dBm)	Rx Sensitivity (dBm)	Tx Power (dBm)	Rx Sensitivity (dBm)	
802.11 b					
1 Mbps	22	-93	_	_	
11 Mbps	21	-93	_	_	
802.11 a/g					
6 Mbps	21	-93	20	-91	
54 Mbps	19	-75	17	-74	
802.11 n HT20					
MCS0	21	-91	20	-91	
MCS7	19	-71	16	-72	
802.11 n HT40					
MCS0	20	-89	19	-88	
MCS7	19	-69	16	-69	
802.11 ac/ax VHT20					
MCS0	21	-91	19	-91	
MCS8	18	-68	18	-69	
802.11 ac/ax VHT40					
MCS0	20	-89	19	-88	
MCS9	17	-66	16	-64	
MCA 10 (QAM 1024)			15	-62	
MCA 11 (QAM 1024)			15	-62	
802.11 ac/ax VHT80					
MCS0			19	-85	
MCS9			15	-61	
MCA 10 (QAM 1024)			14	-60	
MCA 11 (QAM 1024)			14	-60	
802.11 ac/ax VHT160					
MCS0			17	-83	
MCS9			13	-59	
MCA 10 (QAM 1024)			13	-58	
MCA 11 (QAM 1024)			13	-58	



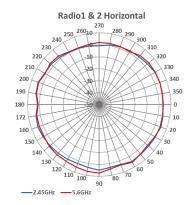
Pole/Wall Mounting Position

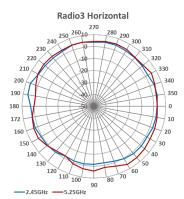


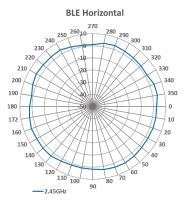


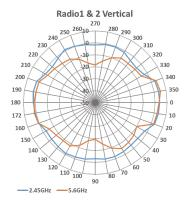
FortiAP U432F

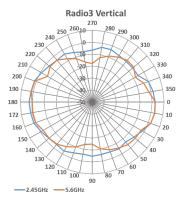
Antenna Radiation Patterns

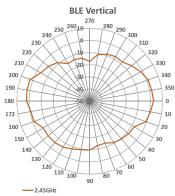














This enterprise class Wi-Fi 6 (802.11ax) indoor AP provides three radios as well as features such as OFDMA and dual 1 Gbps Ethernet ports for PoE diversity. The APs can be configured for dual 5 GHz band access while still providing coverage for devices on the 2.4 GHz band, or can be configured to offer dedicated scanning. The integrated BLE radio can be used for beacons and locationing applications.





802.11ax | Tri-Radio 5 GHz + 5 GHz + 2.4 GHz or 5 GHz + 2.4 GHz + scanning | 6 Antennas



2×2 MIMO | Up to 1,201 Mbps + 1,201 Mbps + 574 Mbps

Hardware Type Number of Radios Number of		FortiAP U231F
Number of Radios 3 + 18 LE Number of Antennas 4 Data Datahd WH-F1 + 2 Solid's WH-F1 + 15 lingle band 2 A GHz BLE/ZigBec Attenna Type and Peak Gain PFF antennas Progression of Solid Sol	Hardware	
Number of Antennan 4 Data band Wi-Fi + 2 SORHz Wi-Fi + 1 Single band 2.40Hz BLFZigBee Antenna Type and Peak Gain PIFA ameriman Frequency Bands (OHz) PIFA ameriman Frequency Bands (OHz) Band 2.4 GHz or S.0 GHz High Band 3 APU Bland 1589 dB Is for SOHz 2.49Hz band 1589 dB Is for SOHz 2.49Hz band 1580 dB Is 2.476Hz band 1580 dB Is 2.476	Hardware Type	Indoor AP
Antenna Type and Peak Gain Single band 3 378 18 fir C 2-014 am at 8 8d d8 fir 50 142 5 18 16 10 19 10	Number of Radios	3 + 1 BLE
Dual band 37 dBI for 2 40Hz and 580 dBI for 50Hz Single band 50hz antenna 580 file 2 40Hz band 50hz single band 50hz antenna 580 file 2 40Hz	Number of Antennas	4 Dual band Wi-FI + 2 5.0GHz Wi-Fi + 1 Single band 2.4GHz BLE/ZigBee
Radio 1 Capabilities \$\begin{array}{cccccccccccccccccccccccccccccccccccc	Antenna Type and Peak Gain	Dual band 3.97 dBi for 2.4GHz and 5.89 dBi for 5GHz Single band 5Ghz antenna 5dBi for 2.4GHz band
Radio 2 Capabilities Signature (Paramel windth 20/40/80MHz Ack/26/80124 AgAS) Radio 2 Capabilities Signature (Paramel windth 20/40/80MHz) Radio 3 Up to 1020 Mbps Radio 3 Up to 1020 Mbps Radio 2 Up to 1020 Mbps Radio 3 Up to 1020 Mbps Radio 1 Up to 1020 Mbps Radio 2 Up to 1020 Mbps Radio 1 Up to 1020 Mbps Radio 2 Up t	Frequency Bands (GHz)	
Radio 3 Capabilities Radio 3 Up to 1021 Mbps Radio 3 Up to 1021 Mbps Radio 2 up to 1031 Mbps Radio 2 up to 1038 Mbps Radio 3 up to 574 Mbps Radio 2 up to 1038 Mbps Radio 1 2 2 dbm / 158 mW (2 chains combined)* Radio 2 2 dbm / 158 mW (2 chains combined)* Radio 2 2 dbm / 158 mW (2 chains combined)* Radio 3 2 2 dbm / 22 dbm / 158 mW (2 chains combined)* Radio 3 2 2 dbm / 22 dbm / 158 mW (2 chains combined)* Radio 2 2 dbm / 158 mW (2 chains combined)* Radio 3 2 2 dbm / 23 dbm / 200 mW (2 chains combined)* Radio 3 2 2 dbm / 23 dbm / 200 mW (2 chains combined)* Radio 3 2 2 dbm / 23 dbm / 200 mW (2 chains combined)* Radio 3 2 2 dbm / 23 dbm / 200 mW (2 chains combined)* Radio 3 2 2 dbm / 23 dbm / 200 mW (2 chains combined)* Radio 3 2 2 dbm / 23 dbm / 200 mW (2 chains combined)* Radio 3 2 2 dbm / 23 dbm / 200 mW (2 chains combined)* Radio 3 2 2 dbm / 23 dbm / 200 mW (2 chains combined)* Radio 3 2 2 dbm / 23 dbm / 200 mW (2 chains combined)* Radio 3 2 2 dbm / 23 dbm / 200 mW (2 chains combined)* Radio 3 2 2 dbm / 23 dbm / 200 mW (2 chains combined)* Radio 3 2 2 dbm / 23 dbm / 200 mW (2 chains combined)* Radio 3 2 2 dbm / 23 dbm / 200 mW (2 chains combined)* Radio 3 2 2 dbm / 23 dbm / 200 mW (2 chains combined)* Radio 3 2 dbm / 200 m	Radio 1 Capabilities	Channel width 20/40/80MHz
Channel width 20/40MHz Modulation BPSK, OPSK, 64/256/1024A0M, Scan dual band scan Maximum Data Rate Radio 1 up to 1201 Mbps Radio 2 up to 1201 Mbps Radio 3 up to 574 Mbps Radio 4 up to 60 dath through the change of the default Radio 1 up to 16 (24 if third radio is servicing clients) Radio 4 up to 16 (24 if third radio is servicing clients) Radio 5 up to 16 (24 if third radio is servicing clients) Radio 6 up to 16 (24 if third radio is servicing clients) Radio 1 up to 16 (24 if third radio is servicing clients) Radio 1 up to 16 (24 if third radio is servicing clients) Radio 1 up to 16 (24 if third radio is servicing clients) Radio 2 up to 16 (24 if third radio is servicing clients) Radio 3 up to 16 (24 if third radio is servicing clients) Radio 3 up to 16 (24 if third radio is servicing clients) Radio 3 up to 16 (24 if third radio is servicing clients) Radio 1 up to 16 (24 if third radio is servicing clients) Radio 2 up to 16 (24 if third radio is servicing clients) Radio 2 up to 16 (24 if third radio is servicing clients) Radio 2 up to 16 (24 if third radio is servicing clients) Radio 3 up to 16 (24 if third radio is servicing clients) Radio 2 up to 16 (24 if third radio is servicing clients) Radio 2 up to 16 (24 if third radio is servicing clients) Radio 2 up to 16 (24 if third radio is servicing clients) Radio 2 up to 16 (24 if third radio is servicing clients) Radio 2 up to 16 (24 if third radio is servicin	Radio 2 Capabilities	
Bluetooth Low Energy Radio Bluetooth Scanning and Bleacon advertisement @ 10 dBm max TX power Interfaces 2× 10/100/1000 Base-T RJ45, 1x Type 2.0 USB, 1x RS-232 RJ45 Serial Port Power over Ethemet (PoE) State 1 × 802.31 POE default 2 × 802.31 POE default 2 × 802.31 POE default 3 ×	Radio 3 Capabilities	Channel width 20/40MHz
Interfaces 2 × 10/100/1000 Base—T RJ45, 1x Type 2.0 USB, 1x RS-232 RJ45 Serial Port (Poer) 1 × 802.3at Poe default 1 × 8	Maximum Data Rate	Radio 2 up to 1201 Mbps
Power over Ethernet (PoE) 1 × 802 31 T PoE default 1 × 802 31 T POE default 1 × 802 31 T POE with reduce TX power and no USB function Simultaneous SSIDs Up to 16 (24 if third radio is servicing clients) EAP Type(s) EAP-TLS, EAP-TLS/MSCHAPV2, PEAP-V/EAP-MSCHAPV2, PEAP-V/EAP-GTC, EAP-SIM, EAP-AKA, EAP-FAST User/Device Authentication WPA", WPA2", and WPA3" with 802.1x or Preshared key, WEP, Web Captive Portal, MAC 1 2.4 GHz 23 dBm / 200 mW (2 chains combined)* 8 2.4 GHz 23 dBm / 158 mW (2 chains combined)* 8 2.4 GHz 23 dBm / 158 mW (2 chains combined)* 8 2.4 GHz 23 dBm / 158 mW (2 chains combined)* 8 2.4 GHz 23 dBm / 158 mW (2 chains combined)* 8 2.4 GHz 23 dBm / 158 mW (2 chains combined)* 8 2.4 GHz 23 dBm / 158 mW (2 chains combined)* 8 2.4 GHz 23 dBm / 158 mW (2 chains combined)* 8 2.4 GHz 23 dBm / 158 mW (2 chains combined)* 8 2.4 GHz 23 dBm / 158 mW (2 chains combined)* 8 2.4 GHz 23 dBm / 158 mW (2 chains combined)* 8 2.4 GHz 23 dBm / 200 mW (2 chains combined)* 8 2.4 GHz 23 dBm / 158 mW (2 chains combined)* 8 2.4 GHz 23 dBm / 158 mW (2 chains combined)* 8 2.4 GHz 23 dBm / 158 mW (2 chains combined)* 8 2.4 GHz 23 dBm / 158 mW (2 chains combined)* 8 2.4 GHz 23 dBm / 158 mW (2 chains combined)* 8 2.4 GHz 23 dBm / 158 mW (2 chains combined)* 8 2.4 GHz 23 dBm / 158 mW (2 chains combined)* 8 2.4 GHz 23 dBm / 158 mW (2 chains combined)* 8 2.4 GHz 23 dBm / 158 mW (2 chains combined)* 8 2.4 GHz 23 dBm / 158 mW (2 chains combined)* 8 2.4 GHz 23 dBm / 158 mW (2 chains combined)* 8 2.4 GHz 23 dBm / 158 mW (2 chains combined)* 8 2.4 GHz 23 dBm / 158 mW (2 chains combined)* 8 2.4 GHz 23 dBm / 158 mW (2 chains combined)* 8 2.4 GHz 23 dBm / 200 mW (2 chains combined)* 8 2.4 GHz 23 dBm / 200 mW (2 chains combined)* 8 2.4 GHz 23 dBm / 200 mW (2 chains combined)* 8 2.4 GHz 23 dBm / 200 mW (2 chains combined)* 8 2.4 GHz 23 dBm / 200 mW (2 chains combined)* 8 2.4 GHz 23 dBm / 200 mW (2 chains combined)* 8 2.4 GHz 23 dBm / 200 mW (2 chains combined)* 8 2.4 GHz 23 dBm / 200 mW (2 chains combined)* 8 2.4 GHz 23 dBm / 200 mW	Bluetooth Low Energy Radio	Bluetooth scanning and iBeacon advertisement @ 10 dBm max TX power
Simultaneous SSIDs	Interfaces	2× 10/100/1000 Base-T RJ45, 1x Type 2.0 USB, 1x RS-232 RJ45 Serial Port
EAP Type(s) EAP-TLS, EAP-TTLS/MSCHAPV2, PEAPV0/EAP-MSCHAPV2, PEAPV1/EAP-GTC, EAP-SIM, EAP-AKA, EAP-FAST User/Device Authentication WPA™, WPA2™, and WPA3™ with 802.1x or Preshared key, WEP, Web Captive Portal, MAC blocklist and allowlist Radio 1 2.4GHz 23 dBm / 200 mW (2 chains combined)* Radio 2 5GHz 22 dBm / 158 mW (2 chains combined)* Radio 3 2.4GHz 23 dBm / 158 mW (2 chains combined)* Radio 3 2.4GHz 23 dBm / 158 mW (2 chains combined)* Radio 3 2.4GHz 23 dBm / 158 mW (2 chains combined)* Radio 3 80.211s, 80.211b, 80.211b, 80.211b, 80.211b, 80.211l, 80.21ll,	Power over Ethernet (PoE)	
User/Device Authentication WPA", WPA2", and WPA3" with 802.1x or Preshared key, WEP, Web Captive Portal, MAC blocklist and allowlist Maximum Tx Power (Conducted) Maximum Tx Power (Conducted) Radio 1 2.4.4GHz 23 dBm / 200 mW (2 chains combined)* SGHz 22 dBm / 158 mW (2 chains combined)* Radio 2 8 dBm / 200 mW (2 chains combined)* Radio 3 2.4.4GHz 23 dBm / 200 mW (2 chains combined)* Radio 3 2.4.4GHz 23 dBm / 200 mW (2 chains combined)* Radio 3 2.4.4GHz 23 dBm / 200 mW (2 chains combined)* Resington Lock Fes IEEE Standards 802.11a, 802.11b, 802.11g, 802.11h, 802.11l,	Simultaneous SSIDs	Up to 16 (24 if third radio is servicing clients)
Maximum Tx Power (Conducted) Radio 1 2.4GHz 23 dBm / 158 mW (2 chains combined)* Radio 2 5GHz 22 dBm / 158 mW (2 chains combined)* Radio 3 2.4GHz 23 dBm / 158 mW (2 chains combined)* Radio 3 2.4GHz 23 dBm / 158 mW (2 chains combined)* Radio 3 2.4GHz 23 dBm / 200 mW (2 chains combined)* Radio 3 2.4GHz 23 dBm / 200 mW (2 chains combined)* Radio 3 2.4GHz 23 dBm / 200 mW (2 chains combined)* Radio 3 2.4GHz 23 dBm / 200 mW (2 chains combined)* Redio 3 2.4GHz 23 dBm / 200 mW (2 chains combined)* Redio 3 2.4GHz 23 dBm / 200 mW (2 chains combined)* Redio 3 2.4GHz 23 dBm / 200 mW (2 chains combined)* Redio 3 2.4GHz 23 dBm / 200 mW (2 chains combined)* Redio 3 2.4GHz 23 dBm / 200 mW (2 chains combined)* Redio 4 802.11a, 802.11b, 80	EAP Type(s)	
Lecal-Bridge, Tunnel, and Mesh Per Radio Client Capacity Cellular Co-existence** Reset Button 2.4GHz 23 dBm / 200 mW (2 chains combined)* SGHz 22 dBm / 158 mW (2 chains combined)* Radio 2 SGHz 22 dBm / 158 mW (2 chains combined)* Radio 3 2.4GHz 23 dBm / 200 mW (2 chains combined)* Radio 3 2.4GHz 23 dBm / 200 mW (2 chains combined)* SGHz 22 dBm / 158 mW (2 chains combined)* SGHz 22 dBm / 158 mW (2 chains combined)* SGHz 22 dBm / 158 mW (2 chains combined)* SGHz 22 dBm / 158 mW (2 chains combined)* SGHz 22 dBm / 158 mW (2 chains combined)* SGHz 22 dBm / 158 mW (2 chains combined)* SGHz 22 dBm / 158 mW (2 chains combined)* SGHz 22 dBm / 158 mW (2 chains combined)* SGHz 22 dBm / 158 mW (2 chains combined)* SGHz 22 dBm / 158 mW (2 chains combined)* SGHz 22 dBm / 158 mW (2 chains combined)* SGHz 22 dBm / 158 mW (2 chains combined)* SGHz 22 dBm / 158 mW (2 chains combined)* SGHz 22 dBm / 158 mW (2 chains combined)* SGHz 22 dBm / 158 mW (2 chains combined)* SGHz 23 dBm / 200 mW (2 chains combined)* SGHz 24 dBm / 200 mW (2 chain	User/Device Authentication	
BEEE Standards 802.11a, 802.11b, 802.11e, 802.11j, 802.1	Maximum Tx Power (Conducted)	2.4GHz 23 dBm / 200 mW (2 chains combined)* 5GHz 22 dBm / 158 mW (2 chains combined)* Radio 2 5GHz 22 dBm / 158 mW (2 chains combined)* Radio 3 2.4GHz 23 dBm / 200 mW (2 chains combined)*
SSID Types Supported Local-Bridge, Tunnel, and Mesh Per Radio Client Capacity Up to 512 clients per radio (all radios) Cellular Co-existence** Reset Button Threat Protection Capable SSID Types Supported Local-Bridge, Tunnel, and Mesh Yes Yes Yes	Kensington Lock	Yes
Per Radio Client Capacity Up to 512 clients per radio (all radios) Cellular Co-existence** Yes Reset Button Yes Threat Protection Capable Yes	IEEE Standards	
Cellular Co-existence** Yes Reset Button Yes Threat Protection Capable Yes	SSID Types Supported	Local-Bridge, Tunnel, and Mesh
Reset Button Yes Threat Protection Capable Yes	Per Radio Client Capacity	Up to 512 clients per radio (all radios)
Threat Protection Capable Yes	Cellular Co-existence**	Yes
·	Reset Button	Yes
LED Off Mode Yes	Threat Protection Capable	Yes
	LED Off Mode	Yes



	FortiAP U231F
Advanced 802.11 Features	
Transmit Beam Forming (TxBF)	Yes
Low-Density Parity Check (LDPC) Encoding	Yes
Maximum Likelihood Demodulation (MLD)	Yes
Maximum Ratio Combining (MRC)	Yes
A-MPDU and A-MSDU Packet Aggregation	Yes
OFDMA	Yes
2.4 GHz OFDMA	Yes
Spatial Reuse (BSS Coloring)	Yes
HE-MU-MIMO	Yes
UL MU-MIMO 802.11ax mode	Yes
UL MU-MIMO 802.11ac mode	No
DL-MU-MIMO	Yes
Enhanced Target Wake Time (TWT)	Yes
ZeroWait DFS /Agile DFS	No
Wireless Monitoring Capabilities	
Rogue Scan radio modes	Background, Dedicated
WIPS / WIDS radio modes	Background, Dedicated (recommended)
Packet Sniffer Mode	Yes
Spectrum Analyzer	Yes
Dimensions	
Length x Width x Height	$6.5 \times 6.5 \times 2.05$ inches (165 × 165 × 52 mm)
Weight	1.5 lbs (0.68 kg)
Package (shipping) Weight	2.6 lbs (1.185 kg)
Mounting Options	Ceiling, T-Rail, and Wall
ncluded Accessories	Standard Mount kit for Ceiling, T-Rail and Wall
Environment	
Power Supply	GPI-130 or SP-FAP250-PA-10
Power Consumption (Maximum)	18.5W
Humidity	5% - 90% non condensing
Operating / Storage Temperature	32°-122°F (0°-50°C) / -22°-158°F (-30°-70°C)
Directives	Low Voltage Directive • RoHS
UL2043 Plenum Material	Yes
Mean Time Between Failures	> 10 Years
P Rating	N/A
Surge Protection Built In	
Hit-less PoE Failover	N/A
Certifications	
Wi-Fi Alliance Certified	Yes
DFS	FCC, IC, CE, Japan, Taiwan, Korea, Brazil
Warranty	
Limited Lifetime Warranty	Yes
** Frequency selection and power may be restricted to abide by regional regulatory compliance laws.	

^{**} Frequency selection and power may be restricted to abide by regional regulatory compliance laws.
** Additional filtration added to reduce interference in 2.4 GHz band from nearby cellular equipment.



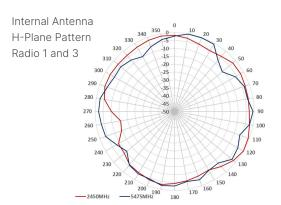
RF RX/TX Performance Table

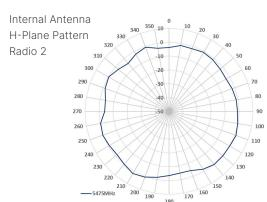
			FortiAP U231F			
	Rac	lio 1	Rac	dio 2	Radio 3	
	Max Tx Power per transmit chain (dBm)	Rx Sensitivity per receiver chain (dBm)	Max Tx Power per transmit chain (dBm)	Rx Sensitivity per receiver chain (dBm)	Max Tx Power per transmit chain (dBm)	Rx Sensitivity per receiver chain (dBm)
2.4 GHz, 802.11b						
1 Mbps	20	-98	_	_	20	-96
11 Mbps	20	-89	_	_	20	-87
2.4 GHz, 802.11g						
6 Mbps	20	-94	_	_	20	-92
54 Mbps	19	-75	_	_	19	-73
2.4 GHz, 802.11n HT20						
MCS0	20	-93	_	_	20	-91
MCS7	18	-75	_	_	18	-72
2.4 GHz, 802.11n HT40						
MCS0	19	-91	_	_	19	-90
MCS7	18	-69	_	_	18	-71
2.4 GHz, 802.11ax HE20						
MCS0	20	93	_	_	20	-88
MCS11	19	-71	_	_	19	-69
2.4 GHz, 802.11ax HE40						
MCS0	19	-90	_	_	19	-86
MCS11	18	-65	_	_	18	-66
5.0 GHz, 802.11a						
6 Mbps	21	-92	20	-92	21	-92
54 Mbps	20	-75	19	-75	20	-75
5.0 GHz, 802.11n HT20						
MCS0	20	-91	20	-92	20	-91
MCS7	18	-74	18	-74	18	-74
5.0 GHz, 802.11n HT40						
MCS0	20	-90	20	-89	20	-90
MCS7	18	-72	18	-71	18	-72
5.0 GHz, 802.11ac VHT20						
MCS0	20	-92	20	-92	20	-92
MCS9	19	-70	19	-70	19	-70
5.0 GHz, 802.11ac VHT40						
MCS0	20	-89	20	-90	20	-89
MCS9	18	-66	18	-65	18	-66
5.0 GHz, 802.11ac VHT80		e				
MCS0	19	-87	19	-86	19	-87
MCS9	18	-62	18	-61	18	-62
5.0 GHz, 802.11ax HE20	20	20	00	00	22	00
MCS0 MCS11	20	-93 -66	20	-93 -62	20	-93 -66
	18	-00	18	-02	Ιδ	-00
5.0GHz, 802.11ac HE40	22	07	00	00	00	07
MCS0 MCS11	20	-87 -61	20	-90 -60	20	-87 -61
	10	-01	10	-00	10	-01
5.0 GHz, 802.11ac HE80	10	0.4	10	00	10	0.4
MCS0 MCS11	19 17	-94 -58	19 17	-89 -58	19 17	-94 -58
INICOILI	1/	-56	1/	-20	1/	-20

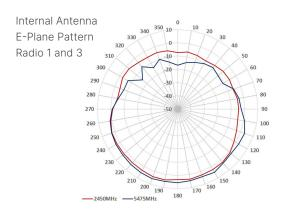


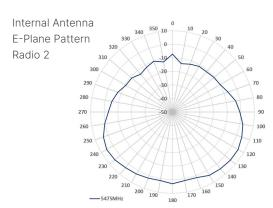
Antenna Radiation Patterns











This enterprise class Wi-Fi 6 ruggedized indoor/outdoor AP provides three radios with internal antennas as well as features such as OFDMA and dual 1 Gbps Ethernet ports. The AP can be configured for dual 5 GHz band access while still providing coverage for devices on the 2.4 GHz band, or can be configured to offer dedicated scanning. The integrated BLE radio can be used for beacons and locationing applications.





802.11ax | Tri-Radio 5 GHz + 5 GHz + 2.4 GHz or 5 GHz + 2.4 GHz + scanning | 5 Antennas



2×2 MIMO | Up to 1,201 Mbps + 1,201 Mbps + 574 Mbps

	FortiAP U234F
Hardware	
Hardware Type	Outdoor AP
Number of Radios	3 + 1 BLE
Number of Antennas	2 Wi-Fi 5.0GHz band + 4 dual band Wi-Fi + 1 Single band 2.4GHz BLE/ZigBee
Antenna Type and Peak Gain	Directional patch antenna Single band antennas: 10 dBi in 2.4 GHz band, 10 dBi in 5.0 GHz band Dual band scanning radio: 4.0 dBi in 2.4 GHz band and 4.0 dBi in 5 GHz band BLE antenna: 4.0 dBi in 2.4 GHz band
requency Bands (GHz)	2.400-2.4835, 5.150-5.250, 5.250-5.350, 5.470-5.725, 5.725-5.850
Radio 1 Capabilities	2.4 GHz a/b/g/n (2×2 2stream) (64 QAM) or 5.0 GHz (high band) a/b/g/n/ac/ax (2×2 2 stream) 20/40/80/160 MHz (64/256/1024 QAM)
Radio 2 Capabilities	5.0 GHz a/n/ac/ax (2×2 2 stream) 20/40/80/160 MHz (64/256/1024 QAM
Radio 3 Capabilities	2.4/5.0 GHz dual band b/g/n/ac (2×2 2 stream) 20/40 MHz (64 QAM)
Maximum Data Rate	Radio 1 up to 2,402 Mbps Radio 2 up to 2,402 Mbps Radio 3 up to 300 Mbps
Bluetooth Low Energy Radio	Bluetooth scanning and iBeacon advertisement @ 10 dBm max TX power
nterfaces	1× 100/1000/2500 Base-T RJ45(802.3bt/at PoE) 1 × 10/100/1000 Base-T RJ45 (802.3af PoE PSE), 1x RS-232 RJ45 Serial Port
Power over Ethernet (PoE)	802.3bt PoE ships with PoE injector (reset functionality)
Simultaneous SSIDs	Up to 16 (24 if third radio is servicing clients)
AP Type(s)	EAP-TLS, EAP-TTLS/MSCHAPv2, PEAPv0/EAP-MSCHAPv2, PEAPv1/EAP-GTC, EAP-SIM, EAP-AKA, EAP-FAST
Jser/Device Authentication	WPA™, WPA2™, and WPA3™ with 802.1x or Preshared key, WEP, Web Captive Portal, MAC blocklist and allowlist
Maximum Tx Power (Conducted)	Radio 1 2.4GHz 25 dBm / 316 mW (2 chains combined)* 5GHz 25 dBm / 316 mW (2 chains combined)*
	Radio 2 5GHz 25 dBm / 316 mW (2 chains combined)*
	Radio 3 2.4GHz 27 dBm / 501 mW (2 chains combined)* 5GHz 25 dBm / 316 mW (2 chains combined)*
Kensington Lock	No
EEE Standards	802.11a, 802.11b, 802.11d, 802.11e, 802.11g, 802.11h, 802.11i, 802.11j, 802.11k, 802.11n, 802.11r, 802.11r, 802.11v, 802.11ac, 802.1Q, 802.1X, 802.3ad, 802.3af, 802.3at, 802.3az, 802.11ax, 802.3bz
SSID Types Supported	Local-Bridge, Mesh, and Tunnel
Per Radio Client Capacity	Up to 512 clients per Radio1 and Radio2
Cellular Co-existence**	Yes
.ED Off Mode	No



	FortiAP U234F
Advanced 802.11 Features	Yes
Transmit Beam Forming (TxBF)	Yes
Low-Density Parity Check (LDPC) Encoding	Yes
Maximum Likelihood Demodulation (MLD)	Yes
Maximum Ratio Combining (MRC)	Yes
A-MPDU and A-MSDU Packet Aggregation	Yes
OFDMA	Yes
2.4 GHz OFDMA	Yes
Spatial Reuse (BSS Coloring)	Yes
HE-MU-MIMO	Yes
UL MU-MIMO 802.11ax mode	Yes
UL MU-MIMO 802.11ac mode	No
DL-MU-MIMO	Yes
Enhanced Target Wake Time (TWT)	Yes
ZeroWait DFS /Agile DFS	No
Wireless Monitoring Capabilities	
Rogue Scan radio modes	Background and Dedicated
WIPS / WIDS radio modes	Background and Dedicated (recommended)
Packet Sniffer Mode	Yes
Spectrum Analyzer	Yes
Dimensions	
Length x Width x Height	12.45 × 8.59 × 1.66 inches
	(316.18 × 218.16 × 42.21 mm)
Weight	2.66 lbs (1.207 kg)
Package (shipping) Weight	5.86 lbs (3.6 kg)
Mounting Options	Wall/ Pole
Included Accessories	1-2. Wall/ Pole bracket 3. POE adapter - PIN060-54PR
	4. Power cable
	5. Grounding cable 6. Mounting Kit (Pole straps; mounting bolts, screws; grounding screws)
Environment	o. Mounting Kit (Pole Straps, Mounting Doits, Sciews, grounding Sciews)
Power Supply	802.3bt/at (ships with passive PoE injector with build in reset switch)
Power Consumption (Maximum)	21 Watts
Humidity	10 - 90% non condensing
Operating / Storage Temperature	-40°-140°F (-40°-60°C) / -50°-176°F (-58°-80°C)
Directives	Low Voltage Directive • RoHS
UL2043 Plenum Material	No
Mean Time Between Failures	> 10 Years
IP Rating	IP67
Surge Protection Built In	Yes
Hit-less PoE Failover	N/A
Certifications	IAIV
Wi-Fi Alliance Certified	Yes
DFS DFS	FCC, IC, CE, Taiwan
Warranty	1 00, 10, 0E, Talwall
Limited Lifetime Warranty	Yes
Linited Litetime Wallanty	1 世 5

^{**} Frequency selection and power may be restricted to abide by regional regulatory compliance laws.
** Additional filtration added to reduce interference in 2.4 GHz band from nearby cellular equipment.



RF RX/TF Performance Table

		FortiAP U234F			
	2.4	2.4 GHz		5 GHz	
	Tx Power (dBm)	Rx Sensitivity (dBm)	Tx Power (dBm)	Rx Sensitivity (dBm)	
802.11 b					
1 Mbps	23	-98	_	_	
11 Mbps	23	-90	_	_	
802.11 a/g					
6 Mbps	23	-93	22	-91	
54 Mbps	19	-75	17	-74	
802.11 n HT20					
MCS0	23	-91	22	-91	
MCS7	19	-71	16	-72	
802.11 n HT40					
MCS0	23	-89	22	-88	
MCS7	19	-69	16	-69	
802.11 ac/ax VHT20					
MCS0	23	-91	22	-91	
MCS8	18	-68	18	-69	
802.11 ac/ax VHT40					
MCS0	23	-89	22	-88	
MCS9	17	-66	16	-64	
MCA 10 (QAM 1024)			15	-62	
MCA 11 (QAM 1024)			15	-62	
802.11 ac/ax VHT80					
MCS0			22	-85	
MCS9			15	-61	
MCA 10 (QAM 1024)			14	-60	
MCA 11 (QAM 1024)			14	-60	
802.11 ac/ax VHT160					
MCS0			1722	-83	
MCS9			13	-59	
MCA 10 (QAM 1024)			13	-58	
MCA 11 (QAM 1024)			13	-58	



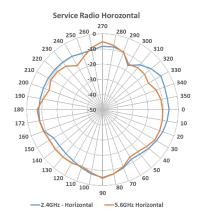
Pole/Wall Mounting Position

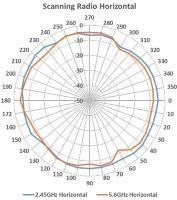


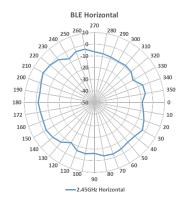
(H-Plane)

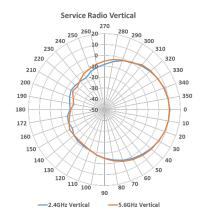
FortiAP U234F

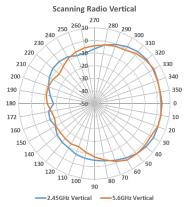
Antenna Radiation Patterns

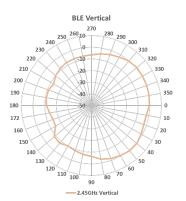














This enterprise class 802.11ac Wave 2 outdoor AP provides dual concurrent 4×4 radios in both 2.4 GHz and 5 GHz frequencies. This top-of-the-line access point provides MU-MIMO, two Gigabit Ethernet ports and supports 1xPD+1xPSE function and withstands harsh outdoor environments with certified IP67 industrial grade protection. Note. This AP is not UTP capable.





802.11ac Wave 2 | Dual Radio 2.4 GHz & 5 GHz | 8 External Antennas



 4×4 MU-MIMO | Up to 600 Mbps + 3,466 Mbps

	FortiAP U422EV	
Hardware		
Hardware Type	Outdoor AP	
Number of Radios	2 + 1 BLE	
Number of Antennas	8 External (Type N) + 1 BLE Internal	
Antenna Type and Peak Gain	Dipole 5 dBi for 2.4 GHz, 7 dBi for 5 GHz	
Frequency Bands (GHz)	2.400–2.4835, 5.150–5.250, 5.250–5.350, 5.470–5.725, 5.725–5.850	
Radio 1 Capabilities	2.4 GHz b/g/n (4×4 4 stream) 20/40 MHz (64 QAM)	
Radio 2 Capabilities	5 GHz a/n/ac (4×4 4 stream) 20/40/80/160 MHz (256 QAM)	
Maximum Data Rate	Radio 1 up to 600 Mbps Radio 2 up to 3466 Mbps	
Bluetooth Low Energy Radio	Bluetooth scanning and iBeacon advertisement @ 4 dBm max TX power	
Interfaces	2× 10/100/1000 Base-T RJ45, 1x RS-232 RJ45 Serial Port	
Power over Ethernet (PoE)	LAN1 supports 802.3at or proprietary PoE injector. LAN2 supports 802.3af PSE Out.	
Simultaneous SSIDs	Up to 16 (14 if background scanning enabled)	
EAP Type(s)	EAP-TLS, EAP-TTLS/MSCHAPv2, PEAPv0/EAP-MSCHAPv2, PEAPv1/EAP-GTC EAP-SIM, EA AKA, EAP-FAST	
User/Device Authentication	WPA™, WPA2™, and WPA3™ with 802.1x or Preshared key, WEP, Web Captive Portal, MAC blocklist and allowlist	
Maximum Tx Power (Conducted)	2.4 GHz 24 dBm / 251 mW (4 chains combined)* 5 GHz 24 dBm / 251 mW (4 chains combined)*	
Kensington Lock	No	
IEEE Standards	802.11a, 802.11b, 802.11d, 802.11e, 802.11g, 802.11h, 802.11i, 802.11j, 802.11k, 802.11n, 802.11v 802.11w, 802.11ac, 802.1Q, 802.1X, 802.3af, 802.3at, 802.3az, 802.3ad	
SSID Types Supported	Local-Bridge, Tunnel, and Mesh	
Per Radio Client Capacity	Up to 256	
Cellular Co-existence**	Yes	
Reset Button	Yes	
LED Off Mode	Yes	
Advanced 802.11 Features		
802.11ac MU-MIMO Wave 2	Yes	
Transmit Beam Forming (TxBF)	Yes	
Low-Density Parity Check (LDPC) Encoding	Yes	
Maximum Likelihood Demodulation (MLD)	Yes	
Maximum Ratio Combining (MRC)	Yes	
A-MPDU and A-MSDU Packet Aggregation	Yes	
MIMO Power Save	Yes	
Short Guard Interval	Yes	



	FortiAP U422EV	
Wireless Monitoring Capabilities		
Rogue Scan Radio Modes	Background, Dedicated	
WIPS / WIDS Radio Modes	Background, Dedicated (recommended)	
Packet Sniffer Mode	Yes	
Spectrum Analyzer	Yes	
Dimensions		
Length x Width x Height	$8.3 \times 8.3 \times 2.0$ inches (210 × 210 × 51 mm)	
Weight	4.08 lbs (1.85 kg)	
Package (shipping) Weight	11.42 lbs (5.18 kg)	
Mounting Options	Wall Mount or Pole Mount	
Included Accessories	Mounting Kits, Grounding Cable, $4\times$ 2.4 GHz and $4\times$ 5 GHz dipole Antennas	
Environment		
Power Supply	Proprietary PoE injector or GPI-130	
Power Consumption (Maximum)	22 W	
Humidity	5%–90% non-condensing	
Operating / Storage Temperature	-40°-140°F (-40°-60°C) / -40°-158°F (-40°-70°C)	
Directives	Low Voltage Directive • RoHS	
JL2043 Plenum Material	No	
Mean Time Between Failures	>9.9 Years	
P Rating	IP67	
Surge Protection Built In	Yes	
Hit-less PoE Failover	No	
Certifications		
Wi-Fi Alliance Certified	Yes	
DFS	FCC, IC, CE, Japan	
Warranty		
Limited Lifetime Warranty	Yes	



^{**} Frequency selection and power may be restricted to abide by regional regulatory compliance laws.

** Additional filtration added to reduce interference in 2.4 GHz band from nearby cellular equipment.

RF RX/TF Performance Table

		FortiAP U422EV		
	Radio 1 2.4 GHz		Radio 2 5 GHz	
	Max Tx Power per transmit chain (dBm)	Rx Sensitivity per receiver chain (dBm)	Max Tx Power per transmit chain (dBm)	Rx Sensitivity per receiver chain (dBm)
02.11 a/g				
Mbps	18	-92	18	-91
Mbps	18	-90	18	-89
2 Mbps	18	-88	18	-87
8 Mbps	18	-84	18	-85
4 Mbps	18	-82	18	-82
6 Mbps	18	-78	18	-80
8 Mbps	18	-77	18	-77
4 Mbps	18	-75	15	-73
02.11 HT20	Tx Power (dBm)	Rx Sensitivity (dBm)	Tx Power (dBm)	Rx Sensitivity (dBm)
ICS 0 (BPSK)	18	-92	18	-91
ICS 1 (QPSK)	18	-89	18	-88
ICS 2 (QPSK)	18	-86	18	-86
ICS 3 (16-QAM)	18	-83	18	-83
ICS 4 (16-QAM)	18	-80	18	-79
ICS 5 (64-QAM)	18	-75	18	-75
ICS 6 (64-QAM)	17	-74	16	-74
ICS 7 (64-QAM)	17	-72	15	-71
02.11 HT40	Tx Power (dBm)	Rx Sensitivity (dBm)	Tx Power (dBm)	Rx Sensitivity (dBm)
ICS 0 (BPSK)	18	-90	18	-87
ICS 1 (QPSK)	18	-86	18	-84
ICS 2 (QPSK)	18	-84	18	-82
ICS 3 (16-QAM)	18	-80	18	-79
ICS 4 (16-QAM)	18	-77	17	-75
ICS 5 (64-QAM)	18	-73	16	-71
ICS 6 (64-QAM)	17	-71	15	-70
1CS 7 (64-QAM)	16	-70	14	-69
ICS 8 (256-QAM)	-	-	14	-64
ICS 9 (256-QAM)	_	_	13	-62
02.11 HT80	Tx Power (dBm)	Pv Sensitivity (dRm)	Tx Power (dBm)	Rx Sensitivity (dBm)
02.11 H180 ICS 0 (BPSK)	- (abiii)	Rx Sensitivity (dBm)	18 Power (dBIII)	-84
ICS 0 (BPSK)			18	-81
ICS 2 (QPSK)			18	-79
ICS 3 (16-QAM)			18	-76
CS 4 (16-QAM)			17	-72
ICS 5 (64-QAM)			16	-68
ICS 5 (64-QAM)			15	-67
		<u>-</u>	14	-66
		-	14	-00
ICS 7 (64-QAM) ICS 8 (256-QAM)	_	_	13	-61

Maximum capability of the hardware provided (excluding antenna gain).

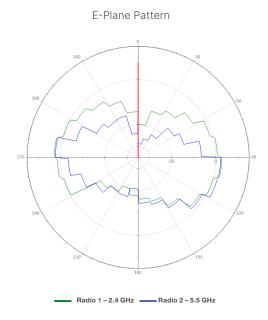


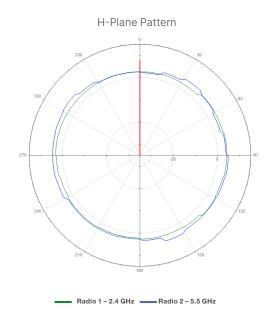
Pole/Wall Mounting Position



FortiAP U422EV

Antenna Radiation Patterns







Ordering Information

Product	SKU	Description
FortiAP U431F	FAP-U431F	Indoor Wireless UTP AP - Tri radio ($2 \times 802.11 \text{ a/b/g/n/ac/ax}$, $4 \times 4 \text{ MIMO}$ and $1 \times 802.11 \text{ a/b/g/n/ac}$ Wave 2, $2 \times 2 \text{ MU-MIMO}$), internal antennas, $1 \times 10/100/1000/2500$ Base-T RJ45, $1 \times 10/100/1000$ Base-T RJ45, BT/BLE, $1 \times 10/100/1000$ AUSB, $1 \times 10/100/1000$ Serial Port. Ceiling wall mount kit included. For power order: 802.3 at PoE injector GPI-130 or AC adapter SP-FAP43F-PA-X-5
	FC-10-90APU-443-02-DD	FortiAP-U Series FortiGuard Universal Threat Protection Subscription Service License. Applicable to FortiGate or FortiLAN Cloud managed F-Series or later FortiAP-U family Access Points.
	FC-10-P431F-247-02-DD	FortiCare Premium Support
	FC-10-P431F-284-02-DD	FortiCare Elite Support
FortiAP U432F	FAP-U432F	Outdoor Universal AP - Tri radio (1× 2.4GHz/5GHz 4×4 Wi-Fi 6, 1× 5GHz 4×4 Wi-Fi 6, 1× 2.4GHz/5GHz 1×1 Wi-Fi 5), external antennas included, 1× 100/1000/2500 RJ45, 1× 10/100/1000 RJ45, IoT Enabled (BT/BLE), 1x RS-232 RJ45 Serial Port. Pole/wall mount kit and Polinjector included.
	FC-10-90APU-443-02-DD	FortiAP-U Series FortiGuard Universal Threat Protection Subscription Service License. Applicable to FortiGate or FortiLAN Cloud managed F-Series or later FortiAP-U family Access Points.
	FC-10-PU432-247-02-DD	FortiCare Premium Support
	FC-10-PU432-284-02-DD	FortiCare Elite Support
FortiAP U433F	FAP-U433F	Indoor Wireless UTP AP - Tri radio (2× 802.11 a/b/g/n/ac/ax, 4×4 MIMO and 1× 802.11 a/b/g/n/ac Wave 2, 2×2 MU-MIMO), external antennas included, 1× 10/100/1000/2500 Base-T RJ45, 1× 10/100/1000 Base-T RJ45, BT/BLE, 1x Type A USB, 1x RS-232 RJ45 Serial Port. Ceiling/wall mount kit included. For power order: 802.3at PoE injector GPI-130 or AC adapter SP-FAP43F-PA-X-5
	FC-10-90APU-443-02-DD	FortiAP-U Series FortiGuard Universal Threat Protection Subscription Service License. Applicable to FortiGate or FortiLAN Cloud managed F-Series or later FortiAP-U family Access Points.
	FC-10-P433F-247-02-DD	FortiCare Premium Support
	FC-10-P433F-284-02-DD	FortiCare Elite Support
FortiAP U231F	FAP-U231F	Indoor Wireless UTP AP - Tri radio (802.11 b/g/n/ax 2×2 MU-MIMO, 802.11 a/n/ac/ax 2×2 MU-MIMO and 1× 802.11 a/b/g/n/ac Wave 2, 1×1), internal antennas, 2× 10/100/1000 RJ45 port, BT/BLE, 1x Type A USB, 1x RS-232 RJ45 Serial Port. Ceiling/wall mount kit included. For power order: SP-FAP250-PA-10.
	FC-10-90APU-443-02-DD	FortiAP-U Series FortiGuard Universal Threat Protection Subscription Service License. Applicable to FortiGate or FortiLAN Cloud managed F-Series or later FortiAP-U family Access Points.
	FC-10-P231-247-02-DD	FortiCare Premium Support
	FC-10-P231F-284-02-DD	FortiCare Elite Support
FortiAP U234F	FAP-U234F	Outdoor Universal AP - Tri radio (1× 2.4GHz/5GHz 2×2 Wi-Fi 6, 1× 5GHz 2×2 Wi-Fi 6, 1× 2.4GHz/5GHz 2×2 Wi-Fi 5), internal antennas, 2× 10/100/1000 RJ45, IoT Enabled (BT/BLE), 1x RS-232 RJ45 Serial Port. Pole/wall mount kit and PoE injector included.
	FC-10-90APU-443-02-DD	FortiAP-U Series FortiGuard Universal Threat Protection Subscription Service License. Applicable to FortiGate or FortiLAN Cloud managed F-Series or later FortiAP-U family Access Points.
	FC-10-PU234-247-02-DD	FortiCare Premium Support
	FC-10-PU234-284-02-DD	FortiCare Elite Support
FortiAP U422EV	FAP-U422EV	Outdoor Wireless AP - Dual radio (802.11 a/b/g/n and 802.11 a/b/g/n/ac Wave 2, 4×4 MU-MIMO), external antennas included, 2x 10/100/1000 RJ45 port, IP67 rated. Pole/wall mount kit, ground cable, power supply included.
	FC-10-P0422-247-02-DD	FortiCare Premium Support
	FC-10-P0422-284-02-DD	FortiCare Elite Support
Accessories		
Gigabit PoE Injector	GPI-115	1-Port Gigabit PoE Injector, 802.3af up to 12.95 W.
	GPI-130	1-Port Gigabit PoE Power Injector, 802.3at up to 30W.
Power Adapter	SP-FAP43F-PA-X-5	AC power adapter for FAP-U431F and FAP-U433F.
	SP-FAP400-PA	AC power adapter for FAP-U423EV.
	SP-FAP200-PA	AC power adapter for FAP-U321EV.
	SP-FAPU24-PA	AC power adapter for FAP-U24JEV.
	SP-FAP250-PA-10	AC power adapter with US and EU plugs for FAP-U231F and FAP-231F.
FortiGuard Services		
	FC-10-90APU-443-02-DD	FortiAP-U Series FortiGuard Universal Threat Protection Subscription Service License. Applicable to FortiGate or FortiLAN Cloud managed F-Series or later FortiAP-U family Access Points.

Notes

Additional external antenna options are available for some models. Please see the antenna datasheet for details.

A country suffix code (-A, -B, -C, -D, -E, -F, -I, -J, -K, -N, -P, -S, -T, -U, -V, -W, or -Y) applies to all AP models based upon country of deployment. Work with your local supplier for the correct model in your regulatory domain.

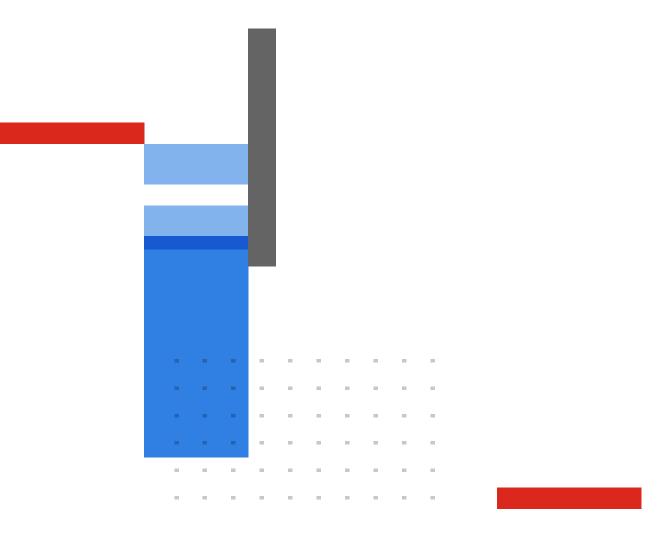
Access Points mentioned in this datasheet are covered by a Limited Lifetime Hardware Warranty.

Terms and conditions can be found in the EULA at https://www.fortinet.com/content/dam/fortinet/assets/legal/EULA.pdf



Fortinet CSR Policy

Fortinet is committed to driving progress and sustainability for all through cybersecurity, with respect for human rights and ethical business practices, making possible a digital world you can always trust. You represent and warrant to Fortinet that you will not use Fortinet's products and services to engage in, or support in any way, violations or abuses of human rights, including those involving illegal censorship, surveillance, detention, or excessive use of force. Users of Fortinet products are required to comply with the Fortinet EULA and report any suspected violations of the EULA via the procedures outlined in the Fortinet Whistleblower Policy.





www.fortinet.com

Copyright © 2022 Fortinet, Inc. All rights reserved. Fortinet*, FortiGate*, FortiCare* and FortiGate*, and certain other marks are registered trademarks of Fortinet, Inc., and other Fortinet names herein may also be registered and/or common law trademarks of Fortinet. All other product or company names may be trademarks of their respective owners. Performance and other metrics contained herein were attained in internal lab tests under ideal conditions, and actual performance and other results may vary. Network variables, different network environments and other conditions may affect performance results. Nothing herein represents any binding commitment by Fortinet, and Fortinets, and purchaser that expressly may are successful to the expensive product of the product will perform according to certain expressly-identified performance metrics and, in such event, only the specific performance metrics expressly identified in such binding written contract shall be binding on Fortinet. For absolute clarity, any such warranty will be limited to performance in the same ideal conditions as in Fortinets internal lab tests. Fortinet disclaims in full any covenants, representations, and guarantees pursuant hereto, whether express or implied. Fortinet reserves the right to change, modify, transfer, or otherwise revise this publication without notice, and the most current version of the publication shall be applicable.